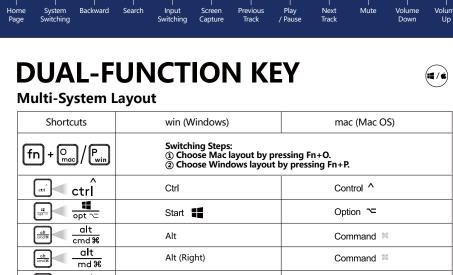




FN MULTIMEDIA KEY	FN
COMBINATION SWITCH	
FN Mode: You can lock & unlock Fn mode by short pressing FN + ESC by turn	





ANTI-SLEEP SETTING MODE To prevent your PC from entering the sleep-mode setting while you are away from your desk, simply turn on our new Anti-Sleep Setting Mode for PC.

> **For Mouse** 1 Lift the mouse in the air. Hold the left

> > button for 3s.

Note: Make sure the mouse has turned Press both the fn + 🔤 buttons for 1s. on the Air Function. SCREENSHOI CAPTURES

For Keyboard

① One click the capture button.

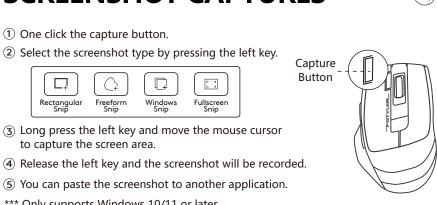
to capture the screen area.

*** Only supports Windows 10/11 or later.

Rectangular Snip

It will automatically simulate the mouse cursor movement once you turn it on. To turn on/off the Anti-Sleep Setting Mode for PC, please follow the steps:

Forward / Backward: Previous / Next Track



Turn the mouse & keyboard

Keycap: Chocolate Style

power switch on.

2-in-One

① Plug the receiver into the computer's USB port.

②Use the Type-C adaptor to connect the receiver

with the computer's Type-C port.

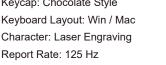
TECH SPEC

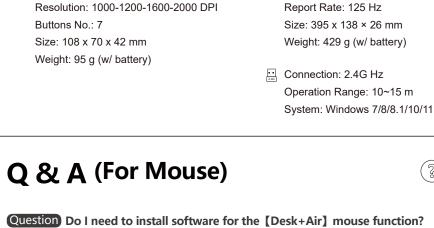
Sensor: Optical

Style: Right-Handed Fit

Report Rate: 125 Hz

CONNECTING 2.4G DEVICE





Q & A (For Keyboard)

Question How to switch layout under different system?

Answer Because Mac system does not have this function.

The following actions may damage the product.

Answer You can switch layout by pressing Fn + P / O under Windows / Mac.

Answer Just lift the mouse in the air, and hold both left and right buttons for 5s to enable the "Lift in Air" function, to turn it into a multimedia controller. Question Is the air function fully compatible with all multimedia platforms? Answer The mouse air function is created according to the Microsoft operation instructions. Except for the volume control function, the other multimedia functions might be limited use by some system platforms or third-party software support.

Question Does the layout can be remembered? (Answer) The layout you used last time will be remembered. Question Why can't the function lights in Mac system prompt?

WARNING STATEMENT

Do not dispose it as household garbage, because it may cause an explosion. 4. Do not continue to use if severe swelling occurs. 5. Please do not charge the battery.

1. To disassemble, bump, crush, or throw into fire is forbidden for the battery.

3. The discard of battery should obey to the local law, if possible please recycle it.

2. Do not expose under the strong sunlight or high temperature.





